
Orange County Budget FY 2012-13

Worksession Overview July 16, 2012




Presentation Outline



- Worksession Schedule
- Revenue Outlook
- Proposed FY 2012-13 Budget
- Budget Timeline



Presentation Outline



- Worksession Schedule
- Revenue Outlook
- Budget Timeline



Worksession Schedule




Day 1 - Budget Worksession

- Introduction
- Fire Rescue
- Corrections
- Health Services & Corrections Health
- Infrastructure and Community Projects Update
- Family Services
- After School Programs
- Administrative Services
- TDT / Convention Center / CIP



Worksession Schedule




Day 2 - Budget Worksession

- Constitutional Officers
- Community, Environmental, and Development Services
- Parks & Recreation
- Utilities Operating
- Utilities CIP
- Public Works Operating
- Public Works CIP
- Library
- I-Drive CRA
- Orange County CRA (OBT)
- LYNX
- Outside Agencies



Worksession Schedule




Day 3 - No Board Meeting

<u>Day 4 – Budget Worksession</u>


- Board Budget Discussion
- Summary of Changes / Requests
 - Approval of:
 - Proposed Millages / Budget
 - Budget Consent Agenda

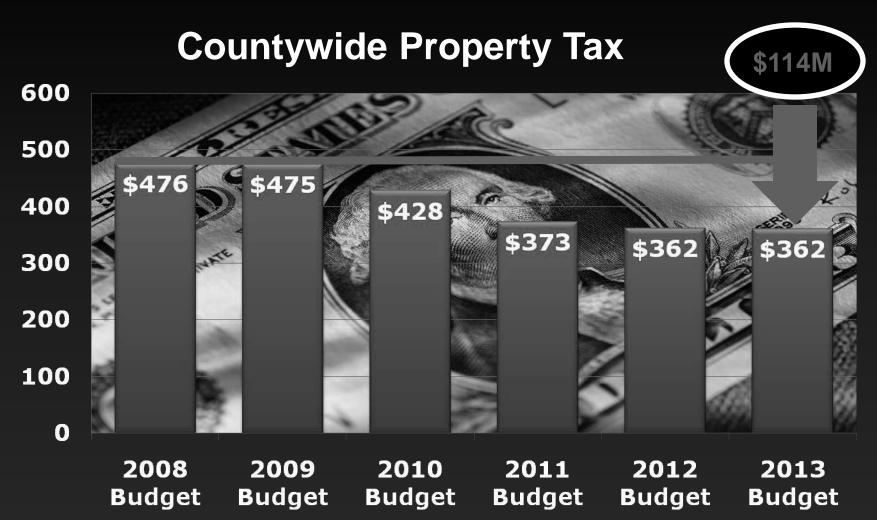



Presentation Outline

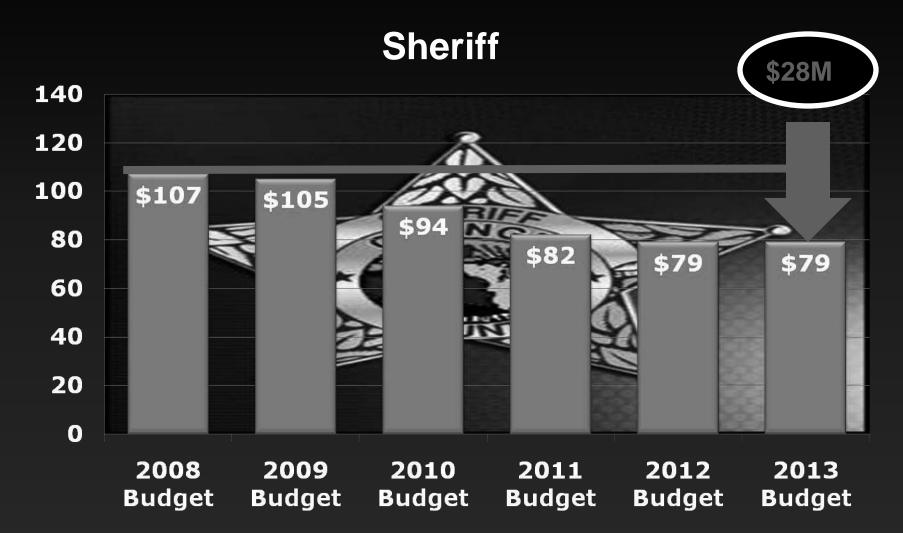



- Worksession Schedule
- Revenue Outlook










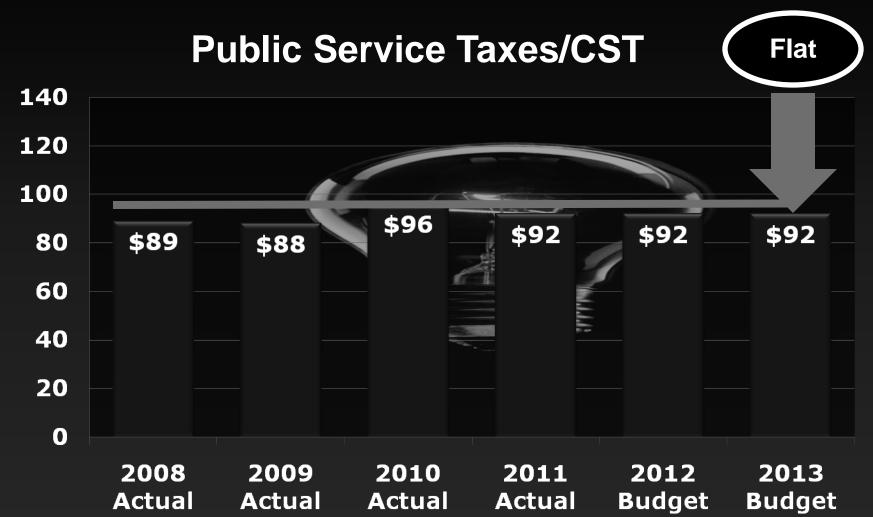








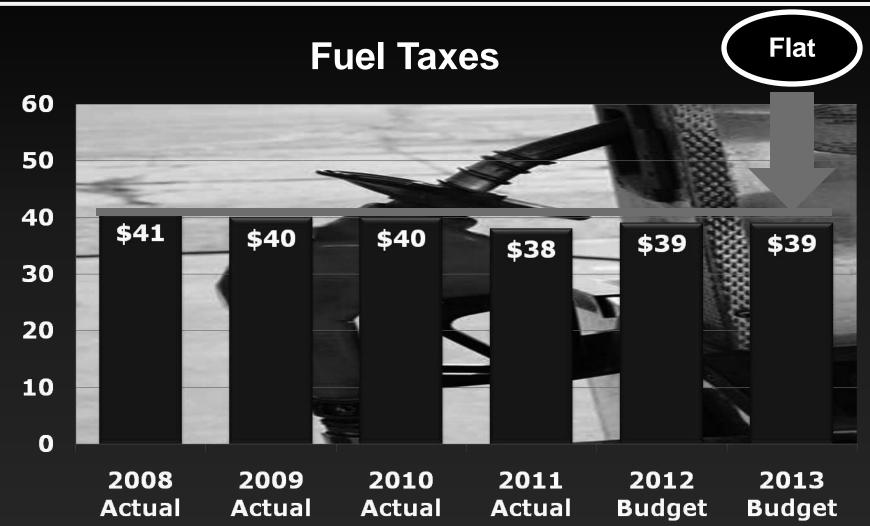














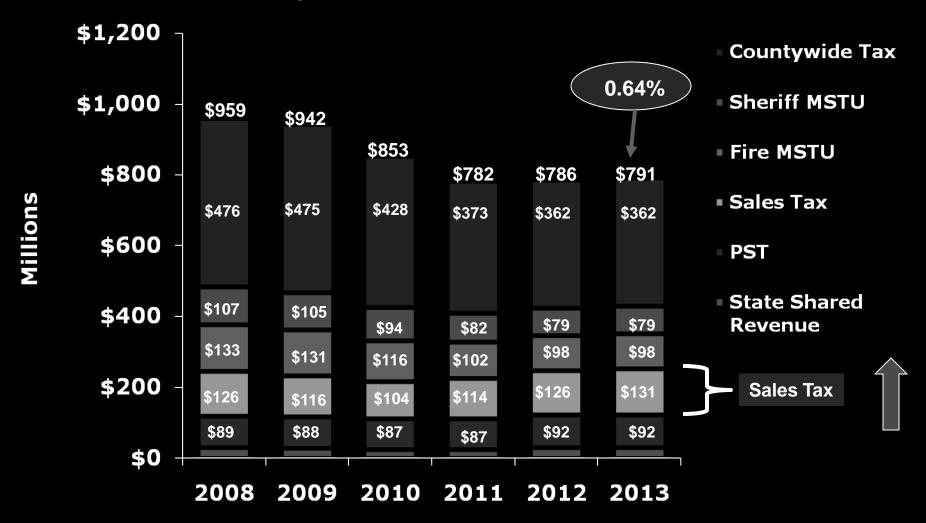





^{*}Traffic, Law Enforcement, Fire, and Parks Impact Fees

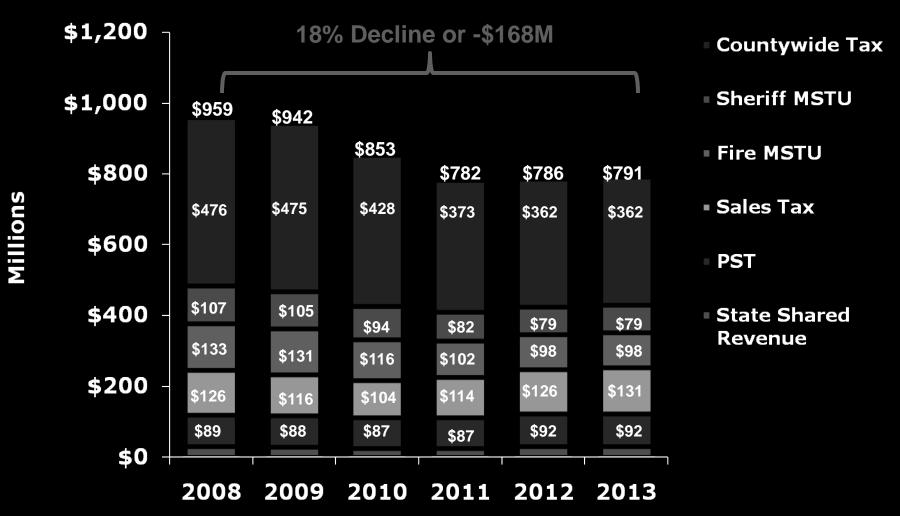



Major Revenue Sources



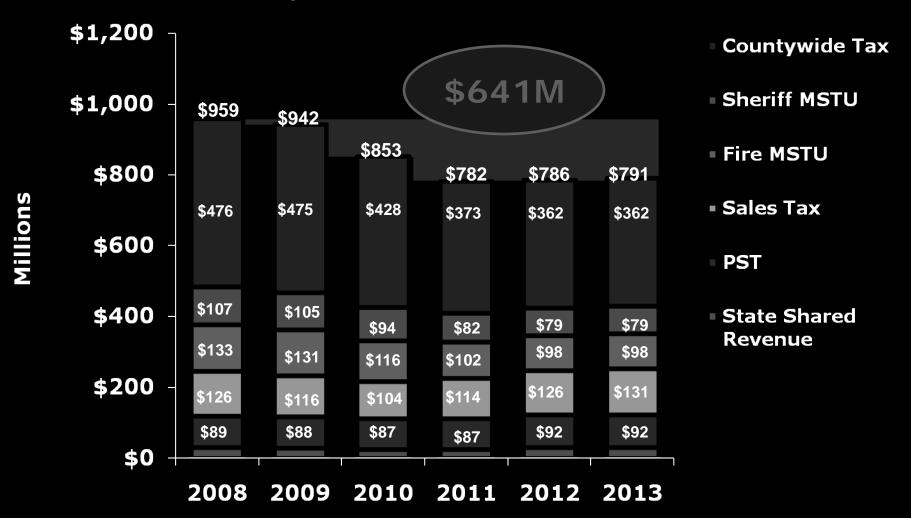



Major Revenue Sources





Major Revenue Sources






Millage Rate Comparison

	2007 Millage <u>Rate</u>	2013 Millage <u>Rate</u>	<u>Change</u>
• Countywide	5.1639	4.4347	(14%)
• Fire MSTU	2.5862	2.2437	(13%)
Sheriff MSTU	2.1234	1.8043	(15%)


Taxable Value: \$200K Home \$1,975 \$1,697 (\$278)



Presentation Outline



- Worksession Schedule
- Revenue Outlook
- Proposed FY 2012-13 Budget
- Budget Timeline




Proposed

Total Budget


Current

		FY	FY 2012		<u>/ 2013</u>	<u>%</u>
•	General Fund	\$	740M	\$	724M	(2.2%)
•	Special Revenue		904		768	(15.1%)
•	Debt Service		469		463	(1.2%)
•	Capital Projects		259		134	(48.4%)
•	Enterprise Funds		849		792	(6.7%)
•	Internal Service		238	A self	225	(5.7%)
	Total Budget	\$:	3,459M	\$3	3,106M	(10.2%)



Total Budget

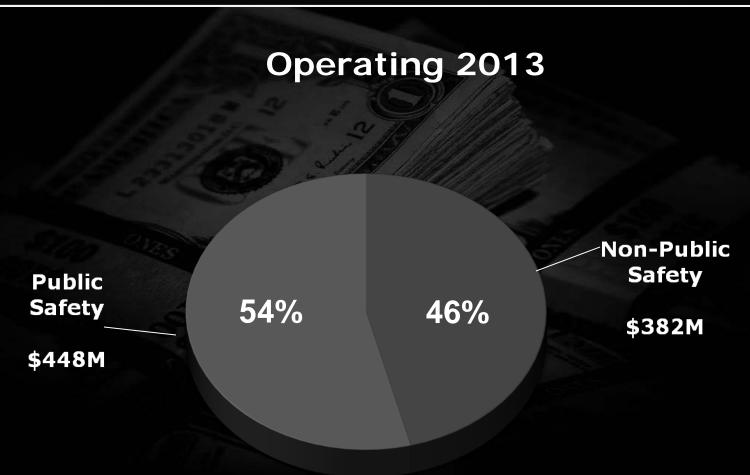
	Current FY 2012	Proposed FY 2013	<u>%</u>
 General Fund 	\$ 740M	\$ 724M	(2.2%)
 Special Revenue 	904	768	(15.1%)
 Debt Service 	469	463	(1.2%)
 Capital Projects 	259	134	(48.4%)
 Enterprise Funds 	849	792	(6.7%)
 Internal Service 	238	225	(5.7%)
Total Budget	\$ 3,459M	\$3,106M	(10.2%)



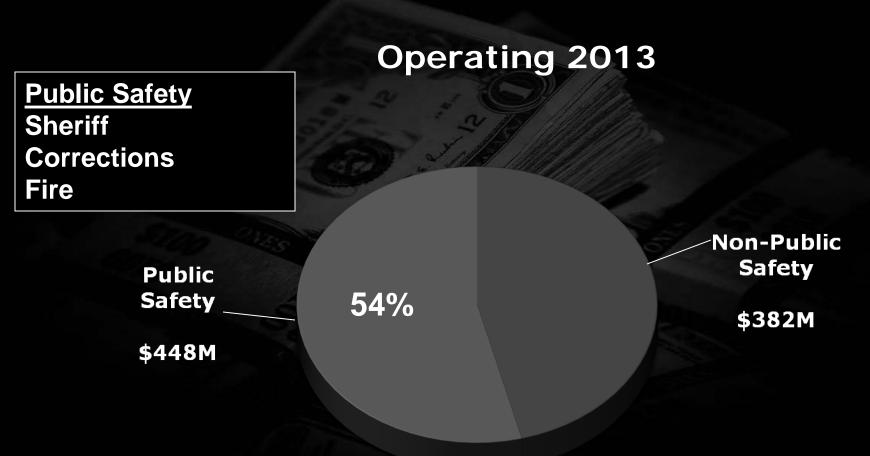
Total Budget

			CurrentProposedFY 2012FY 2013		<u>%</u>	
•	General Fund	\$	740M	\$	724M	(2.2%)
•	Special Revenue		904		768	(15.1%)
•	Debt Service		469		463	(1.2%)
•	Capital Projects		259		134	(48.4%)
•	Enterprise Funds		849		792	(6.7%)
•	Internal Service		238	100	225	(5.7%)
	Total Budget	\$:	3,459M	\$3	3,106M	(10.2%)

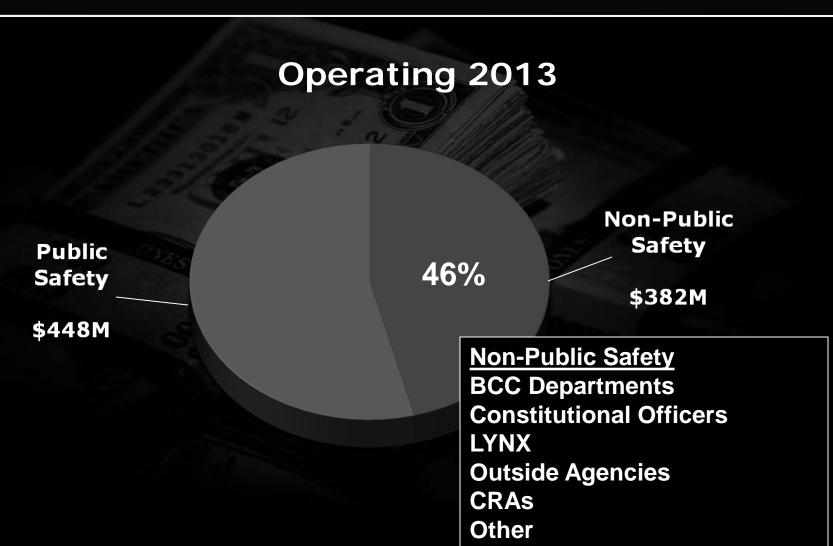
















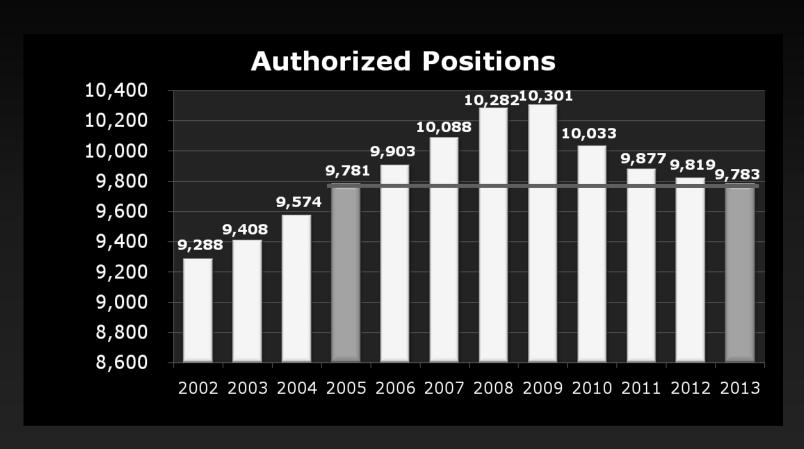
Net Position Changes	FY 2012	FY 2013
 Constitutional Officers 	6	3
 Administrative Services 	0	1
 Comm. Environ. & Dev. Services 	4	8
 Convention Center 	2	1
 Corrections 	5	11
 Family Services 	26	1
• Fire Rescue	4	7
 Health Services 	0	4
 Public Works 	4	3
• Utilities	1	1 1
 Office of Accountability 	0	7
• Other	8	<u>5</u>
TOTAL	58	36
		94




Net Position Changes	FY 2012	FY 2013
 Constitutional Officers 	6	3
 Administrative Services 	0	1
 Comm. Environ. & Dev. Services 	4	8
 Convention Center 	2	1
 Corrections 	5	11
 Family Services 	26	1
• Fire Rescue	4	7
 Health Services 	0	4
 Public Works 	4	3
• Utilities	1	1 /
 Office of Accountability 	O	7
• Other	8	<u>5</u>
TOTAL	58	36

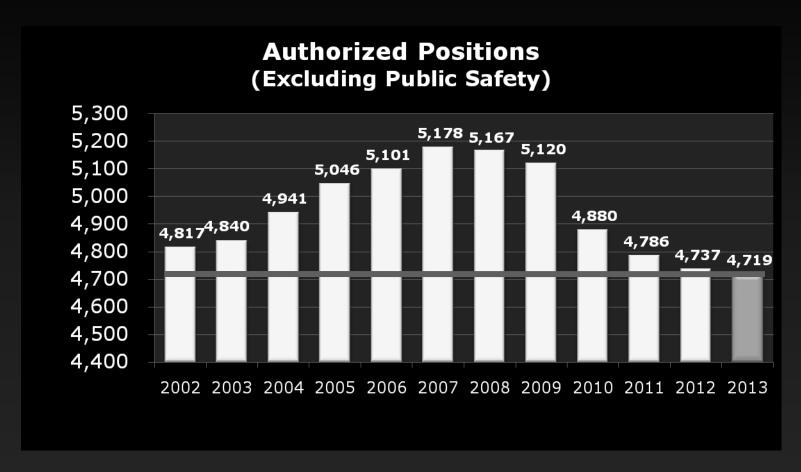
4 Year Net Position Cuts






Note: Excludes Court Related Positions for Comparison Purposes



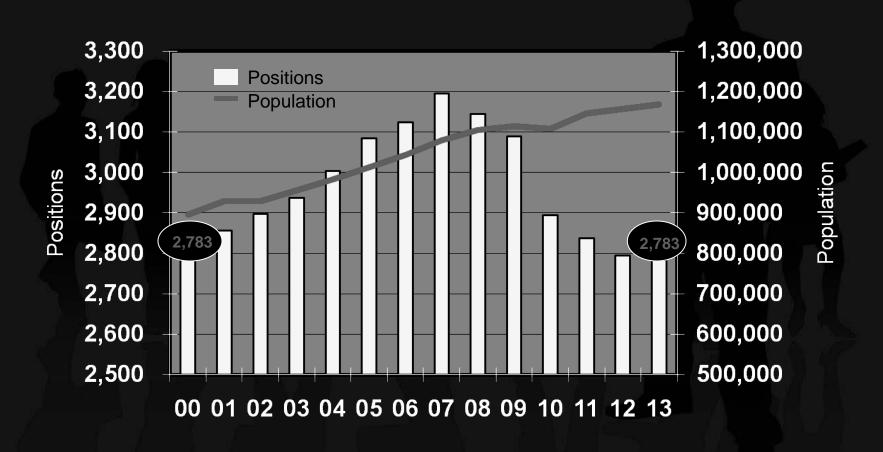


Note: Excludes Sheriff, Fire, Corrections, and Court Positions




General County Employees vs. Population

(Excludes: Const. Offices, Enterprise Operations, and Public Safety)





Presentation Outline



- Worksession Schedule
- Revenue Outlook
 - Proposed FY 2012-13
- Budget Timeline



Budget Timeline

- **Budget Worksession with BCC**
 - Approval of Tentative Millage Rates
 - Approval of Tentative Budget
 - Approval of Budget Consent Agenda
- **Notify PA of Proposed Millage Rates**
- PA Mails TRIM Notices
- 1st Budget Public Hearing 5:01 p.m.
- 1st Library Public Hearing 5:01 p.m.
- 2nd Library Public Hearing 5:01 p.m.
- 2nd Budget Public Hearing 5:01 p.m. Sept. 20

July 16 - 19

Aug. 1

Aug. 15

Sept. 6

Sept. 10

Sept. 18

Orange County Budget FY 2012-13

Worksession Overview July 16, 2012