#### **Health Services Department**

# Animal Services Capital Improvement Project

February 21, 2017



## **Presentation Purpose**

#### **Purpose**

- The current animal shelter cannot meet the long term needs and expectations of the community
- At the July 12, 2016 BCC Meeting, a question was raised about how to move forward
- Assessment initiated to review all of the considerations of a new facility
- Update on assessment of the needs and planning a new facility



## **Presentation Overview**

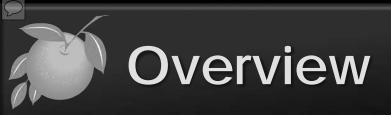
- Overview
- Recent & Upcoming Projects
- Planning Considerations
- Other Agencies
- Facility Needs
- Summary



## **Presentation Overview**

#### Overview

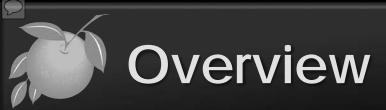
- Recent & Upcoming Projects
- Planning Considerations
- Other Agencies
- Facility Needs
- Salt innimization



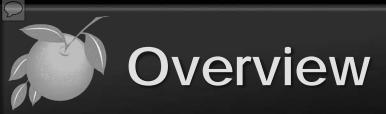
- Provide Services for stray lost and relinquished animals
- Open admissions shelter
  - No animals are turned away
- Collaborates with hundreds of pet rescues and volunteers
- Received Florida Animal Control Association "Agency of the Year" award in 2016



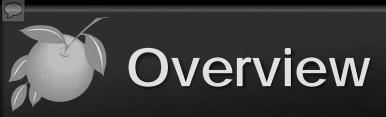




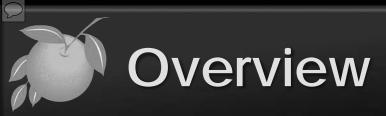
| Fiscal Year                | Impounds | Adoptions | Sterilizations | Visitors |
|----------------------------|----------|-----------|----------------|----------|
| FY 10-11                   | 22,321   | 4,478     | 6,075          | 72,454   |
| FY 11-12                   | 23,196   | 4,461     | 7,245          | 71,161   |
| FY 12-13                   | 20,315   | 4,431     | 6,158          | 70,643   |
| FY 13-14                   | 20,750   | 6,188     | 5,790          | 80,761   |
| FY 14-15                   | 19,353   | 7,842     | 9,525          | 104,947  |
| FY 15-16                   | 18,896   | 8,348     | 9,195          | 109,700  |
| % Change from FY11 to FY16 | -18%     | +86%      | +51%           | +52%     |



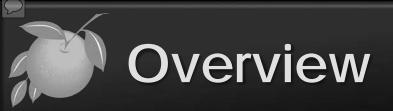
| Fiscal Year                | Impounds | Adoptions | Sterilizations | Visitors |
|----------------------------|----------|-----------|----------------|----------|
| FY 10-11                   | 22,321   | 4,478     | 6,075          | 72,454   |
| FY 11-12                   | 23,196   | 4,461     | 7,245          | 71,161   |
| FY 12-13                   | 20,315   | 4,431     | 6,158          | 70,643   |
| FY 13-14                   | 20,750   | 6,188     | 5,790          | 80,761   |
| FY 14-15                   | 19,353   | 7,842     | 9,525          | 104,947  |
| FY 15-16                   | 18,896   | 8,348     | 9,195          | 109,700  |
| % Change from FY11 to FY16 | -18%     | +86%      | +51%           | +52%     |



| Fiscal Year                | Impounds | Adoptions | Sterilizations | Visitors |
|----------------------------|----------|-----------|----------------|----------|
| FY 10-11                   | 22,321   | 4,478     | 6,075          | 72,454   |
| FY 11-12                   | 23,196   | 4,461     | 7,245          | 71,161   |
| FY 12-13                   | 20,315   | 4,431     | 6,158          | 70,643   |
| FY 13-14                   | 20,750   | 6,188     | 5,790          | 80,761   |
| FY 14-15                   | 19,353   | 7,842     | 9,525          | 104,947  |
| FY 15-16                   | 18,896   | 8,348     | 9,195          | 109,700  |
| % Change from FY11 to FY16 | -18%     | +86%      | +51%           | +52%     |



| Fiscal Year                | Impounds | Adoptions | Sterilizations | Visitors |
|----------------------------|----------|-----------|----------------|----------|
| FY 10-11                   | 22,321   | 4,478     | 6,075          | 72,454   |
| FY 11-12                   | 23,196   | 4,461     | 7,245          | 71,161   |
| FY 12-13                   | 20,315   | 4,431     | 6,158          | 70,643   |
| FY 13-14                   | 20,750   | 6,188     | 5,790          | 80,761   |
| FY 14-15                   | 19,353   | 7,842     | 9,525          | 104,947  |
| FY 15-16                   | 18,896   | 8,348     | 9,195          | 109,700  |
| % Change from FY11 to FY16 | -18%     | +86%      | +51%           | +52%     |



#### **Current Facility**

- Built in 1987 approximately 25,000 SF
  - Series of buildings including Clinic
  - —At the time it was a state of the art facility
- Housing for Cats
  - **−216 Cat Cages**
- Housing for dogs
  - -50 large dog kennels, 15 small dog kennels, 15 "extended kennels" with clear fronts



## **Presentation Overview**

- Overview
- Recent & Upcoming Projects
- Planning Considerations
- Other Agencies
- Facility Needs
- Summary



## **Entrance Improvements**





## **Lobby Improvements**





## **Photo Area Improvements**







## **Building 500 Replaced**

- Improved Training Area
- Serves as Hub for Enforcement Team





#### **Cat Condo Improvements**






#### **Dog Kennel Improvements**





#### **Dog Kennel Technology Upgrades**





#### Paws by the Lake Walkway & Exercise Pathway





## **East Side Interaction Yards**





## **Courtyard - Location for New Interaction Yards**





## **Cat Kennel Improvements**





## **Ventilation Project**

- Individual Vents at Each Kennel & Quieter Fans
- Contract Awardedby BCC 1/10/17
- Materials ordered
- Work has started





## **Spay/Neuter Clinic – EAST SIDE**





## **Spay/Neuter Clinic – WEST SIDE**





## **Presentation Overview**

- Overview
- Recent & Upcoming Projects
- Planning Considerations
- Other Agencies
- Facility Needs
- Summary



## Planning Considerations

#### **Meeting Citizen's Expectations for Facility**

- No longer just a facility to assist with the management of rabies and the stray & nuisance animal population as it was originally designed
- Must be a full service adoption & animal care center
- Needs to be a fully air-conditioned modern facility with medical grade enhancements for disease control that is bright, open, and inviting
- Existing facility is nearing the end of its useful life



# Planning Considerations


#### **Location Options**

- One new facility located on a new piece of property (7 acre minimum)
- Two new facilities located on two new pieces of property (5 acre minimum)
- One new facility located on the existing campus




## **Presentation Overview**

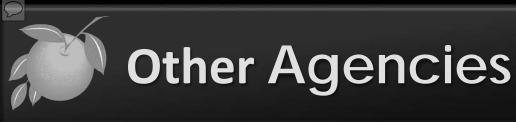
- Overview
- Recent & Upcoming Projects
- Planning Considerations
- Other Agencies
- Facility Needs
- Summary



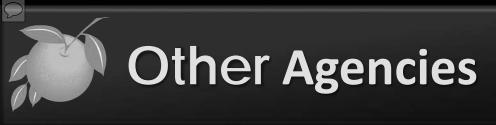
- Population 1.8M
- Area 1,323 Square Miles
  - –Housing for 178 Dogs
  - -Housing for 244 Cats & Kittens
  - -40,000 SF
  - -\$15.2M
  - -\$380/SF NEW
  - -Built in 2016
















## **Humane Society of Broward County**





## **Presentation Overview**

- Overview
- Recent & Upcoming Projects
- Planning Considerations
- Other Agencies
- Facility Needs
- Summary



#### **Orange County Animal Services**

- Population 1.3M
- Area 1,003 Square Miles
- Housing for 150 200 Dog Kennels
- Housing for 175 225 Cat Capacity
- Clinic for shelter residents
- Preliminary Housing numbers being formulated based on history



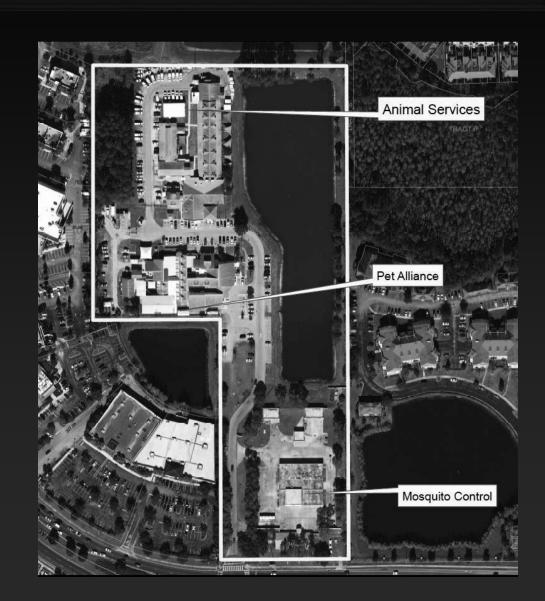
#### **Reviewed Location Options**


- Difficult to re-locate
  - Not compatible with surrounding uses
  - -Limits search to Industrial or remote areas
- Not efficient to split services between multiple campuses
  - Causes a duplication of services
- Evaluated existing location



#### **Current Location**

- Ideal to stay on existing campus
- Discussions are ongoing to relocate the Pet Alliance
- If necessary a new building could be built in phases





#### **Current Location**

- Shopping traffic increases visitors
- Provides high volume of quality adoption candidates
- Centrally located
- Easy access to I-4 and John Young Parkway







#### **Based on analysis of Current & Future Needs**

- 50,000 SF to 70,000 SF Shelter including clinic, cat kennels and dog kennels, offices, and exercise areas
- Convenient Parking Lot/Parking Deck if necessary
- Construction Cost estimated at \$365/SF
- Estimate cost of \$25M \$35M for a Modern Animal Services Shelter including soft costs & equipment



## **Presentation Overview**

- Overview
- Recent & Upcoming Projects
- Planning Considerations
- Other Agencies
- Facility Needs
- Summary



- Further refine the facility needs & costs
- Return to the BCC for consideration of a new Animal Services Shelter & Adoption Center





#### **Health Services Department**

# Animal Services Capital Improvement Project

February 21, 2017