#### **Orange County Convention Center**

# FY 2017-18 Budget Worksession

July 17, 2017



- Organizational Chart
- Proposed FY 2017-18 Budget
- Accomplishments
- Challenges
- Capital Improvement Program
- Summary



### Organizational Chart

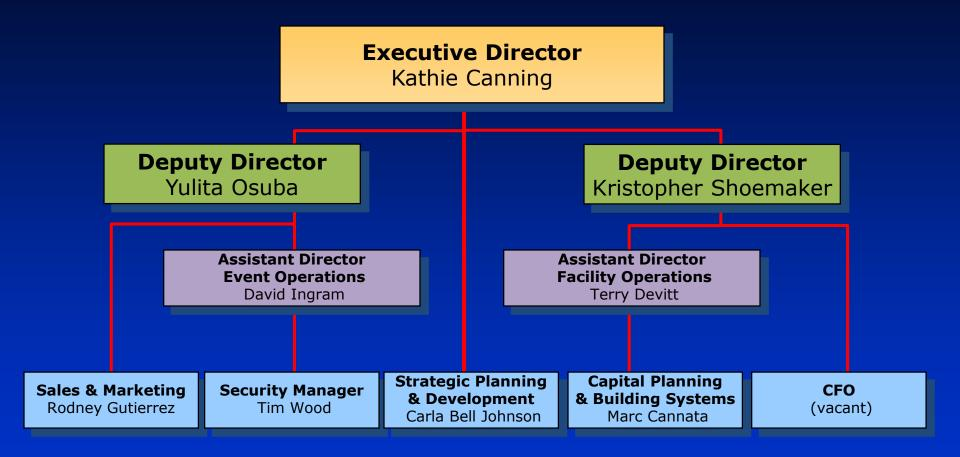
- Proposed FY 2017-18 Budget
- Accomplishments
- Challenges
- Capital Improvement Program
- Summary





26,000+ local employees 1,000+ local businesses **\$2.4 Billion Annual** Economic Impact







### Organizational Chart

### Proposed FY 2017-18 Budget

### Accomplishments

### Challenges

Capital Improvement Program

Summary



	Current FY 2017	<u>\$ Change</u>	Proposed <u>FY 2018</u>
<b>Personal Services</b>	\$33.7M	\$0.9M	\$34.6M
<b>Operating Budget</b>	<u>\$42.5M</u>	<u>\$1.6M</u>	<u>\$44.1M</u>
Total for Operation	\$76.2M	\$2.5M	\$78.7M
Budget Change			3.3%





<b>Capital</b>	[mprovement
Projects	

 Current
 Proposed

 FY 2017
 \$ Change
 FY 2018

 \$62.2M
 (\$30.0M)
 \$32.2M

#### **Budget Change**

(48.2%)





Organizational Chart
Proposed FY 2017-18 Budget
Accomplishments
Budget Challenges
Summary





183 Total Events
113 Conventions/<br/>Tradeshows

**1.5 M Total Attendees** 

**\$2.4 Billion** Economic Impact



### FY 2017-18 Projected Business



201 Total Events 117 Conventions/ Tradeshows 1.5 M Total Attendees1.3 M Convention/Tradeshow Attendees

\$2.6 Billion Economic Impact





735 Events

**11.7 Million** Attendees \$21 Billion Economic Impact





#### The OCCC's Center-to-Table Gardens were named OUTSTANDING SUSTAINABLE PROGRAM winner at the 2017 U.S. Green Building Council (USGBC) Central Florida region's LEEDership Awards









### **Meeting Destination**

Source: Cvent 2016 Top 50 US Meeting Destinations





**#2 venue in 2016** TSNN list of Top 250 Trade Shows



#### 2016 "Best of the Best" Association Conventions & Facilities magazine



# **\$2.3 million** in annual Community Donations



**Corporate Social Responsibility** events contributed 11,900 hygiene kits for "Clean the World"





- Organizational Chart
   Proposed FY 2017-18 Budget
   Accomplishments
- Challenges
- Capital Improvement Program
- Summary









Las Vegas | \$2.3 Billion (Las Vegas Global Business District)



Chicago | \$650 Million (McCormick Place District)











- Organizational Chart
- Proposed FY 2017-18 Budget
- Accomplishments
- Challenges
- Capital Improvement Program
- Summary



### **Capital Planning Overview**

- Projects Completed
- Projects In Design
- Projects in Progress
- Sustainability
- Campus Master Plan



#### 79 Projects Designed & Completed from October 2012 – May 2017 including:

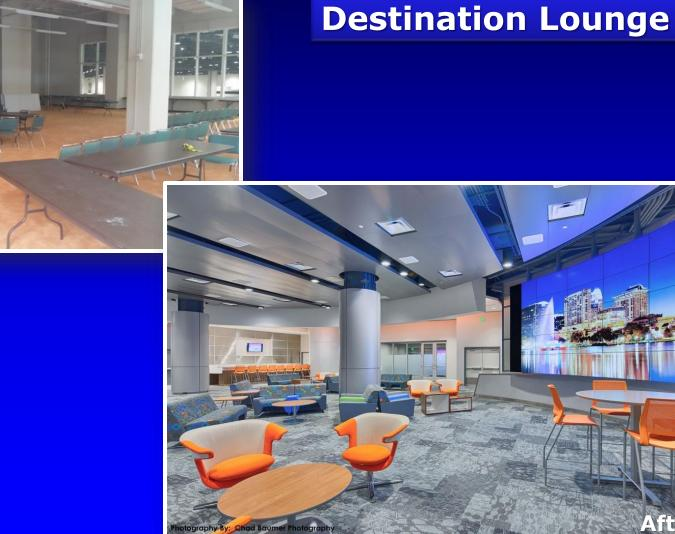
- 9 Life Safety
- 4 Roof Replacements
- 30 West Building Projects
- 9 North/South Building Project
- 1 Phase II Project
- 9 Signage Projects
- 17 Other Projects

#### Total \$132.2M





Before



Afte





#### Hall C Food Court





Before



#### **Westwood Lobby**











#### **Sunburst Room**








After





#### **Digital Wayfinding**





### **Projects in Design**

#### 13 Projects - \$14.1M

#### **Projects include:**

- West Building Valencia Pre-Function Area
- N-S Building Access Control System Replacement
- South Toll Access/Tradeshow Blvd. Enhancements
- West Building Envelope, Roof and Storefront Replacement

# Projects in Progress (Bid & Construction)

#### 45 Projects - \$63.3M

- West Building Restroom Renovation
- West Building Flooring Replacement
- Audio Upgrades
- OCCC Building Lighting Projects
- OCCC Building Roof Replacements
- Exterior Electrical, Water & Parking Upgrades
- Life Safety Fire Alarms
- Building Surveillance CCTV



## **Sustainability Projects**

#### **19** Projects

#### **Projects include:**

- Flooring/Recycling Carpet
- Bamboo Wood Floors
- HVAC Upgrades
- Lighting Upgrades
- Restroom Upgrades (low flow fixtures)
- Air Handler Replacements
- Energy Information System





### **Campus Master Plan Projects**

#### **Convention Way Grand Concourse**









## **Campus Master Plan Projects**

#### **Multipurpose Venue**









# Organizational Chart

- Proposed FY 2017-18 Budget
- Accomplishments
- Budget Challenges

### Summary



Positive outlook for meetings & events industry

Ongoing capital improvements are essential

Increased competition

• Campus Master Plan is critical

#### **Orange County Convention Center**

# FY 2017-18 Budget Worksession

July 17, 2017