FY20 Budget Presentation Orange County July 16, 2019



- LYNX Services and Fast Facts
- LYNX Riders and Comparisons
- LYNX Organizational Structure
- LYNX Overall Budget
- Orange County Budget Request



- LYNX Services and Fast Facts
- LYNX Riders and Comparisons
- LYNX Organizational Structure
- LYNX Overall Budget
- Orange County Budget Request



LYNX Services



LYNX Fast Facts

Serving Orange, Osceola and Seminole


- Over 2,500 square mile service area
- Over 2 million population
- 74 Fixed Routes
- 13 NeighborLinks
- Over 25 million Annual Trips



- LYNX Services and Fast Facts
- LYNX Riders and Comparisons
- LYNX Organizational Structure
- LYNX Overall Budget
- Orange County Budget Request



LYNX Riders





How LYNX Compares

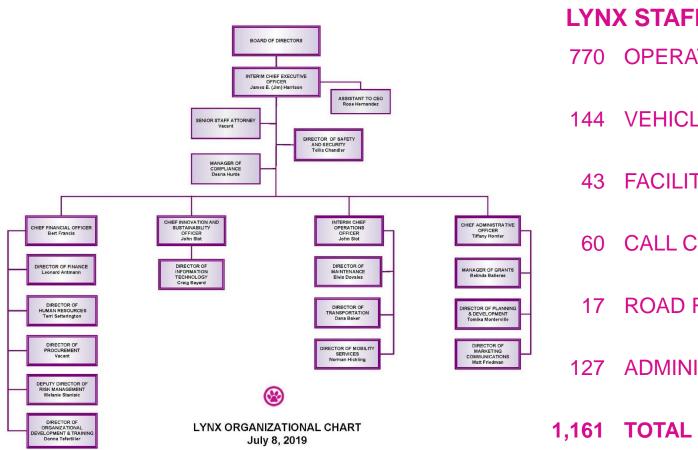
Transit Operator (Location) Modes Provided**	Transit Operating Funding (per Capita)	Service Area (square miles)	Residents to Serve (in millions)
MARTA	\$394	573	1.6
(Atlanta) DR, HR, Bus	\$\$\$\$		• • • 8
King County Metro Transit	\$338	2,134	2.1
(Seattle) DR, FB, Bus, SC, TB, VP	\$\$\$\$	00000	••••
Miami-Dade Transit & Tri-Rail***	\$237	306	2.5
(Miami) DR, Bus, HR, MR, CB, CR (SFRTA)	\$\$ \$		* * * * *
CATS	\$126	688	1.1
(Charlotte) CB, DR, LR, Bus, SC, VP	\$\$		• • ◊
Metropolitan Transit Authority	\$112	484	0.7
(Nashville) CB, DR, Bus	\$\$	Q	• 6
Broward County Transit & Tri-Rail***	\$88	410	1.9
(Ft. Lauderdale) DR, Bus, CR (SFRTA)	\$	Q	
HART	\$87	255	0.9
(Tampa) DR, Bus, SC	\$		8 8
LYNX & SunRail	\$71	2,540	2.1
(Orange, Osceola, & Seminole Counties) CB, DR, Bus, BRT, VP, CR (SunRail)	\$	00000	••••



- LYNX Services and Fast Facts
- LYNX Riders and Comparisons
- LYNX Organizational Structure
- LYNX Overall Budget
- Orange County Budget Request



Organizational Structure



LYNX STAFFING

- **OPERATIONS**
- 144 VEHICLE MAINTENACE
 - FACILITY MAINTENANCE
 - **CALL CENTER**
 - **ROAD RANGER**
- **ADMINISTRATIVE**
- **TOTAL EMPLOYEES**



- LYNX Services and Fast Facts
- LYNX Riders and Comparisons
- LYNX Organizational Structure
- LYNX Overall Budget
- Orange County Budget Request

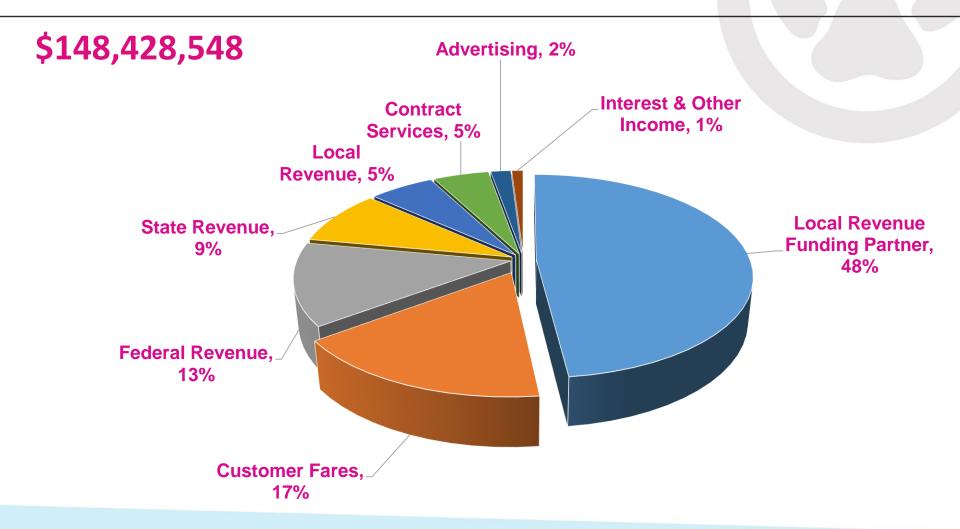


LYNX Operating Budget

	Current FY19 Budget	Change	Preliminary FY20 Budget
Operating Budget	\$143,580,163	\$4,848,385	\$148,428,548



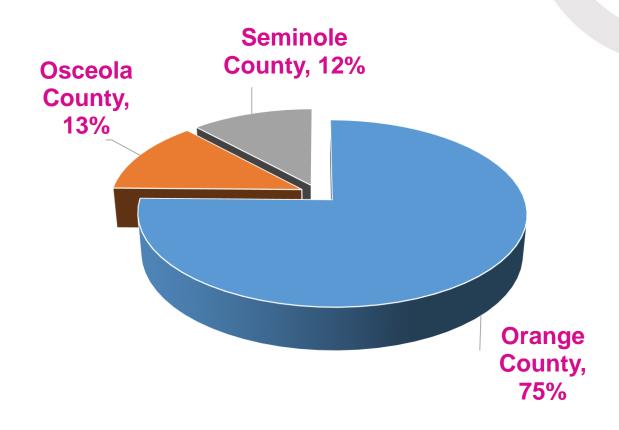
FY2020 Preliminary Operating Revenue





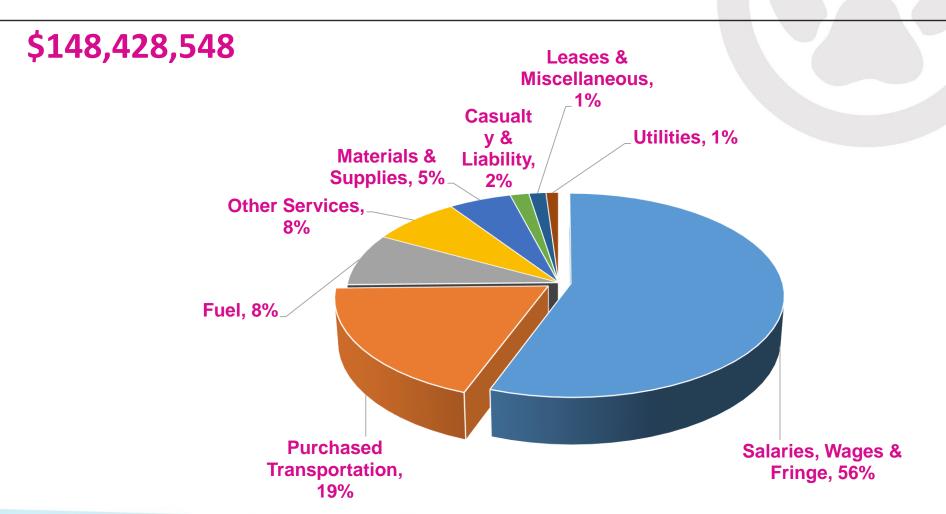
Funding Partner Share

\$71,422,119





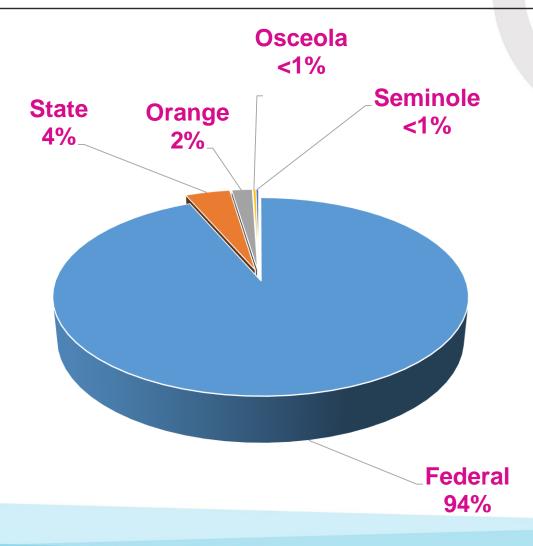
FY2020 Preliminary Operating Expense





FY2020 Preliminary Capital Funding

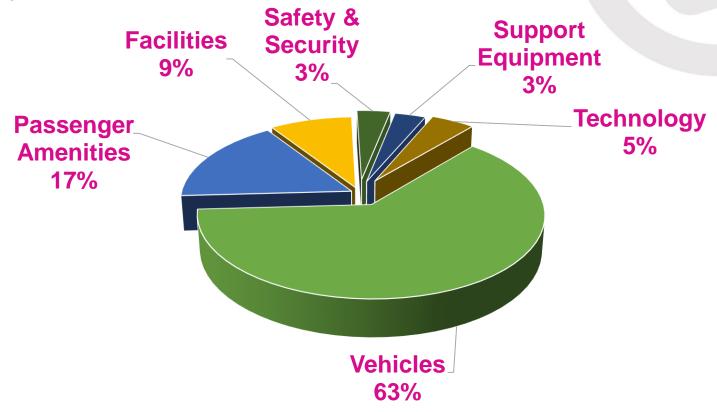
\$95,534,490





FY2020 Preliminary Capital Expense

\$95,534,490





LYNX Operating Budget

	Current FY19 Budget	Change	Preliminary FY20 Budget
Revenue	\$136,981,342	\$11,447,206	\$148,428,548
Reserve Utilization	\$ 6,598,821	\$(6,598,821)	\$ 0
Expenses	\$143,580,163	\$ 4,848,385	\$148,428,548

Budget Summary:

- Return LYNX to the regional funding model
- No use of reserves
- Increase in Paratransit cost



- LYNX Services and Fast Facts
- LYNX Riders and Comparisons
- LYNX Organizational Structure
- LYNX Overall Budget
- Orange County Budget Request



Orange County Budget Request

	FY2020
Operating	\$53,713,212
Capital	\$1,806,724
Total	\$55,519,936



Thank you



